# Junior Watershed Explorers

Stormwater Edition



Created for pre-k to 1st grade

Name: \_\_\_\_\_



# Hello, this booklet will help you on your journey to become a

#### JUNIOR WATERSHED EXPLORER.

Here's what you need to do—

- 1. Complete this booklet.
- 2. Go to <a href="https://ninemilecreek.wufoo.com/forms/junior-watershed-explorer/">https://ninemilecreek.wufoo.com/forms/junior-watershed-explorer/</a>
  to request your Junior Watershed Explorer sticker and water bottle!
- 3. Share what you have learned with your friends and family!


Let's learn about stormwater!

Photo by D. Bergstrom

Ask an adult for help if you need it!

#### What is Stormwater?

**Stormwater** is rain or melted snow that runs off lawns, roofs, and streets. Can you draw stormwater flowing in this

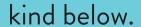


Let's Think...

Where does stormwater go? Write a few words or draw your answer:

#### Out for the Count

Stormwater goes down **storm drains**, which lead to lakes and streams. But not all storm drains look the same. Take a walk around your neighborhood with an adult. What do the storm drains look like? Count how many you see of each














Did you find a different type of storm drain? Draw it here:


#### Does the Rain Drain?

Take some water with you to pour on the surfaces below. What happens to the water? Does the water soak in, flow over the surface, or puddle? Is it a mix? Write some words below each picture to describe what the water does. Example words: soaks in, puddles, flows.



What happens if you pour more water on each surface? Does the water behave differently? Where do you think the water on the asphalt and concrete will go? Write a few words or draw a picture:

#### Only Rain Down the Drain



### Changing Lands

When there are lots of hard surfaces like roads and parking lots, more water and pollutants flow to storm drains and to our lakes and creeks. Color in the squares to match the key and see how the land around Nine Mile Creek has changed over time.

ധ
Š
コ
ठ
⊆
S
0
9
9
$\frac{1}{2}$
•

# Today's land use

Δ							
A	F	F	F	М	С	М	М
A	M	M	M	F	С	F	M
M	F	F	F	F	M	С	М
A	M	F	F	F	С	M	M
A	A	A	A	F	С	M	A
A	A	A	A	С	M	A	A
A	A	A	A	С	С	A	A
A	A	A	A	A	С	A	A
R	В	В	F	M	С	M	P
R R	B M	B M	F M	M F	C C	M F	P P
R	М	М	M	F	С	F	Р
R R	M R	M R	M R	F R	C R	F C	P R
R R R	M R M	M R F	M R F	F R F	C R C	F C M	P R P
R R R	M R M	M R F	M R F	F R F	C R C	F C M	P R P


What differences do you see?

#### Key

A	Agriculture
F	Forest
M	Marsh
С	Nine Mile Creek
R	Road
В	Building
P	Parking Lot

## Wally the Walleye

Wally the Walleye is on a journey to explore Minnesota's rivers and lakes. She needs your help to guide her safely to her destination. Wally can only survive in clean, cool, oxygen-rich water. Help her swim around all the pollutants!



#### You Can Help!

There are lots of things you can do to protect the lakes and rivers in Minnesota and the animals that live in them! You can pick up trash on your next walk or plant a tree. You and your family can even adopt a nearby storm drain and keep it clean of trash and debris. What will you do to keep the water bodies near you healthy? Draw a picture:



## Congratulations!

has completed the activities in this booklet and is a certified Junior Watershed Explorer of the Nine Mile Creek Watershed District. They have earned their Junior Watershed Explorer Sticker and water bottle.



Junior Watershed Explorer Pledge: As a Junior Watershed Explorer, I pledge to appreciate and protect the lakes, streams, wetlands, and groundwater resources in the Nine Mile Creek Watershed District. I will learn about the natural world around me, do what I can to protect clean water, and encourage others to do the same.

Go to <a href="https://ninemilecreek.wufoo.com/forms/junior-watershed-explorer/">https://ninemilecreek.wufoo.com/forms/junior-watershed-explorer/</a> to request your bottle and sticker